#### **HERRING STORER ACOUSTICS**

Suite 34, 11 Preston Street, Como, W.A. 6152

P.O. Box 219, Como, W.A. 6952 Telephone: (08) 9367 6200 Facsimile: (08) 9474 2579

Email: hsa@hsacoustics.com.au



## **CAMECO AUSTRALIA**

# KINTYRE URANIUM PROJECT THE PILBARA

### **ENVIRONMENTAL NOISE ASSESSMENT**

**DECEMBER 2011** 

OUR REFERENCE:13970-4-11174



#### **DOCUMENT CONTROL PAGE**

# ENVIRONMENTAL NOISE ASSESSMENT THE PILBARA

Job No: 11174

Document Reference: 13970-4-11174

**FOR** 

### **CAMECO AUSTRALIA**

DOCUMENT INFORMATION							
Author:	G. Watts / T. R	eynolds				Reynolds / orge Watts	
Date of Issue :	13 December 2	2011					
		REVIS	SION HISTORY				
Revision	Description			Date	Author	Checked	
1	Revised for Co	mments		16/12/2011	GW	TR	
2	Revised Layou	t		19/09/2012	TR	GW	
3	Revised Site L	ayout		11/06/2013	TR	GW	
		DOCUME	NT DISTRIBUTIO	) DN			
Copy No.	Version No.	Destination			Hard Copy	Electronic Copy	
1	1	Cameco Austral	ia			√	
1	2	Cameco Austral	ia			✓	
1	3	Environ				✓	
1	4	Environ				✓	
1	4	Cameco Austral	ia			<b>√</b>	

### **CONTENTS**

1.0	INTRODUCTION	1
2.0	SUMMARY	1
3.0	CRITERIA	2
4.0	MINING OPERATIONS	3
5.0	METHODOLGY / MODELLING	4
6.0	RESULTS	5
7.0	DISCUSSION	5

### **APPENDICIES**

- A Locality Plan
- B Noise Contour Plot
- C References

#### 1

#### 1.0 INTRODUCTION

Cameco Australia commissioned Herring Storer Acoustics to carry out an environmental acoustic assessment of noise emissions from the proposed Kintyre Uranium Project. The objectives of the study were to:

- Determine, by modelling, noise propagation from the mining operations.
- Assess the predicted noise levels received at the closest noise sensitive premises, for compliance with the *Environmental Protection (Noise)* Regulations 1997.
- If exceedances are predicted, investigate possible noise control options that will reduce noise emissions to achieve compliance with the regulations.

For information, an area plan is attached in Appendix A.

#### 2.0 SUMMARY

As mining and the processing plant would operate 24 hours per day, under the *Environmental Protection (Noise) Regulations 1997* noise received at the neighbouring noise sensitive premises from the mining and the processing plant needs to comply with the assigned L<sub>A10</sub> noise level of 35 dB(A) for the night period.

The neighbouring noise sensitive premises for which compliance with the regulations is required are in the order of 80km away from the proposed mine site. Noise received at these noise sensitive premises has been calculated to be in the order of 0 dB(A). Therefore, noise received at the neighbouring noise sensitive premises would be deemed to comply with the requirements of the *Environmental Protection (Noise)* Regulations 1997.

Although not required to comply with the requirements of the *Environmental Protection* (Noise) Regulations 1997, an assessment has also be undertaken of the noise that would be received at the accommodation camp associated with the mining operations. Noise received at the accommodation camp has been calculated at 30 dB(A) or 35 dB(A) including adjustment for tonal characteristics. At these levels, noise emissions comply with the *Environmental Protection* (Noise) Regulations 1997 at the accommodation camp.

#### 3.0 CRITERIA

The criteria used are in accordance with the *Environmental Protection (Noise)* Regulations 1997. These regulations stipulate maximum allowable external noise levels determined by the calculation of an influencing factor, which is then added to the base levels shown in Table 1. The influencing factor is calculated for the usage of land within the two circles, having radii of 100m and 450m from the premises of concern.

Table 1 - Baseline Assigned Outdoor Noise Level

Premises	Time of Day	Assigned Level (dB)			
Receiving Noise	Time of Day	L <sub>A10</sub>	L <sub>A1</sub>	L <sub>Amax</sub>	
Residential	0700 – 1900 hours Monday to Saturday	45 +IF	55 +IF	65 +IF	
	0900 - 1900 hours Sunday and Public Holidays	40 +IF	50 +IF	65 +IF	
	1900 – 2200 hours all days	40 +IF	50 +IF	65 +IF	
	2200 hours on any day to 0700 hours Monday to Saturday and 0900 hours Sunday and Public Holidays	35 +IF	45 +IF	55 +IF	

Notes: L<sub>A10</sub> is the noise level exceeded for 10% of the time.

L<sub>A1</sub> is the noise level exceeded for 1% of the time.

 $L_{\mbox{\scriptsize Amax}}$  is the maximum noise level.

IF is the influencing factor.

It is a requirement that noise received at another premises, be free of annoying characteristics (tonality, modulation and impulsiveness), defined below as per Regulation 9 of the *Environmental Protection (Noise) Regulations 1997*.

#### "impulsiveness"

means a variation in the emission of a noise where the difference between  $L_{Apeak}$  and  $L_{Amax\ Slow}$  is more than 15 dB when determined for a single representative event;

#### "modulation"

means a variation in the emission of noise that -

- (a) is more than 3dB L<sub>A Fast</sub> or is more than 3dB L<sub>A Fast</sub> in any one-third octave band;
- (b) is present for more at least 10% of the representative assessment period; and
- (c) is regular, cyclic and audible;

#### "tonality"

means the presence in the noise emission of tonal characteristics where the difference between –

- (a) the A-weighted sound pressure level in any one-third octave band; and
- (b) the arithmetic average of the A-weighted sound pressure levels in the 2 adjacent one-third octave bands,

is greater than 3 dB when the sound pressure levels are determined as  $L_{\text{Aeq},T}$  levels where the time period T is greater than 10% of the representative assessment period, or greater than 8 dB at any time when the sound pressure levels are determined as  $L_{\text{A Slow}}$  levels.

For information, examples of the above annoying characteristics are:

"impulsiveness" banging, thumping or other short term high noise levels, such as

hammering.

"modulation" cyclic noise such as a siren.

"tonality" source where most of the energy is confined to a small part of the

audible spectrum, such as whining or a droning.

If the above characteristics exist and cannot be practicably removed, then any measured level is adjusted according to Table 2 below.

**Table 2 - Adjustments To Measured Levels** 

Where tonality is present	Where modulation is present	Where <b>impulsiveness</b> is present	
+5 dB(A)	+5 dB(A)	+10 dB(A)	

Note: these adjustments are cumulative to a maximum of 15 dB.

The influencing factor ("IF") has been assessed as 0 for the surrounding residential premises. The assigned outdoor noise levels for the proposed usage would be as for the base levels listed in Table 3.

Table 3 - Baseline Assigned Outdoor Noise Level

Premises	Time of Day		Assigned Level (dB)		
Receiving Noise			L <sub>A1</sub>	L <sub>Amax</sub>	
Residential	0700 – 1900 hours Monday to Saturday	45	55	65	
	0900 - 1900 hours Sunday and Public Holidays	40	50	65	
	1900 – 2200 hours all days	40	50	65	
	2200 hours on any day to 0700 hours Monday to Saturday and 0900 hours Sunday and Public Holidays	35	45	55	

Notes:  $L_{A10}$  is the noise level exceeded for 10% of the time.

L<sub>A1</sub> is the noise level exceeded for 1% of the time.

L<sub>Amax</sub> is the maximum noise level.

#### 4.0 MINING OPERATIONS

As mining and the processing would be a 24 hours per day operation, under the *Environmental Protection (Noise) Regulations 1997*, noise received at the neighbouring noise sensitive premises from the mining and processing plant needs to comply with the assigned  $L_{\rm A10}$  noise level of 35 dB(A) for the night period.

Additionally, under the *Environmental Protection (Noise) Regulations* 1997, it is a requirement that noise received at a premises be free of annoying characteristics (tonality, modulation and impulsiveness). However, if the annoying characteristic cannot be practically removed and noise received at the premises is deemed to contain an annoying characteristic then a penalty is added to the noise received at that premises. Noise emissions from mining equipment and processing plants are normally tonal in nature, however, in this case, given the distance to the neighbouring noise sensitive premises, it is likely that the tonal nature of the noise received at these premises would be masked by the natural background noise level and the +5 dB(A) penalty for a tonal component would not be applied. However, to be conservative it has been assumed that noise received at the neighbouring noise sensitive premises would contain a tonal characteristic and the 5 dB(A) penalty would be applied to the noise received at a premises.

The closest noise sensitive premises to the mining operations, other than the accommodation village associated with the mine, are understood to be:

Nifty – 80km Parnngurr – 80km Telfer – 90km Punmu – 113km

The noise sensitive premises are shown on the attached locality plan in Appendix A.

It is noted that, due to the distances involved, calculations have not been conducted for the noise sensitive premises located at greater than 20km from the proposed mining operations, for noise received at this distance would not be audible at less than 10 dB(A). Although not required to comply with the regulations, noise levels have also been assessed at the proposed accommodation village, which has been treated as a noise sensitive premises.

#### 5.0 METHODOLGY / MODELLING

Noise received at the accommodation village was determined using the noise modelling computer program "SoundPlan". SoundPlan uses the theoretical sound power levels determined from measured sound pressure levels to calculate the noise level received at a specific location.

The calculations used the following input data:

- a) Ground contours.
- b) Standard DEC weather conditions as stipulated within the Environmental Protection Authority's "Draft Guidance for Noise Assessment of Environmental Factors No. 8 Environmental Noise for the night period. The weather conditions are as listed in Table 4.
- c) Sound power levels used in the model were based on file data of similar operations. The sound power data is summarised in Table 5.

**Table 4 - Weather Conditions** 

14400 1 110441101 001141110110				
Condition	Night Period			
Temperature	15 °C			
Relative Humidity	50%			
Pasquill Stability Class	F			
Wind Speed	3 m/s*			

<sup>\*</sup> From sources, towards receivers.

Table 5 - Sound Power Levels dB(A)

Table Country Tower Estate ab(1)					
Item	Sound Power Level dB(A)				
Front End Loader	117				
Haul Truck (15 off)	119				
Drill Rig (6 off)	124				
Processing Plant	124				
Grader (2 off)	113				
Ball Mill	110				
Excavator (3 off)	114				
Diesel Generator (2 off)	116				

Although there would be some diversity in noise emissions from the mining operations, to be conservative noise modelling was undertaken with all equipment operating.

Single point calculations and noise contour calculations were undertaken for the mining operations. Noise contours show the overall noise level that would be received at a location due to the various activities carried out, where as single point calculations show the influence of individual items on the overall noise resulting at a specific location.

#### 6.0 RESULTS

Single point calculations were carried out for proposed accommodation camp and the resultant noise levels are summarised in Table 6.

**Table 6 - Calculated Noise Levels from Mining** 

Location	Calculated Noise Level (dB(A))		
Accommodation camp	30		

It is noted that noise levels at locations further afield (Nifty, Parnngurr, Telfer and Punmu) noise levels are calculated to be in the order of 0 dB(A) – hence no further analysis has been carried out for these locations.

The noise contour plot is attached in Appendix B for information.

#### 7.0 DISCUSSION

As mining and processing would occur 24 hours per day, under the *Environmental Protection (Noise) Regulations 1997* noise received at the neighbouring noise sensitive premises from the mining and processing plant needs to comply with the assigned  $L_{A10}$  noise level of 35 dB(A) for the night period. Additionally, if noise emissions from the mining and processing plant, when received at a noise sensitive premises, has been assumed to contain a tonal characteristic, then under the Regulations a +5 dB(A) penalty is applied to the noise received at a premises. The calculated noise levels and adjustments are listed in Table 7.

Table 7 – Applicable Adjustments and Assessable Level of Noise Emissions

	Calculated	Applicable A	Assessable		
Location	Noise Level, dB(A)	Where No	Noise Level, dB(A)		
	ub(A)	Tonality	Modulation	Impulsiveness	UD(A)
Accommodation camp	30	+5	-	-	35

Based on the above an assessment was undertaken for the worst case location and the assessment is summarised in Table 8.

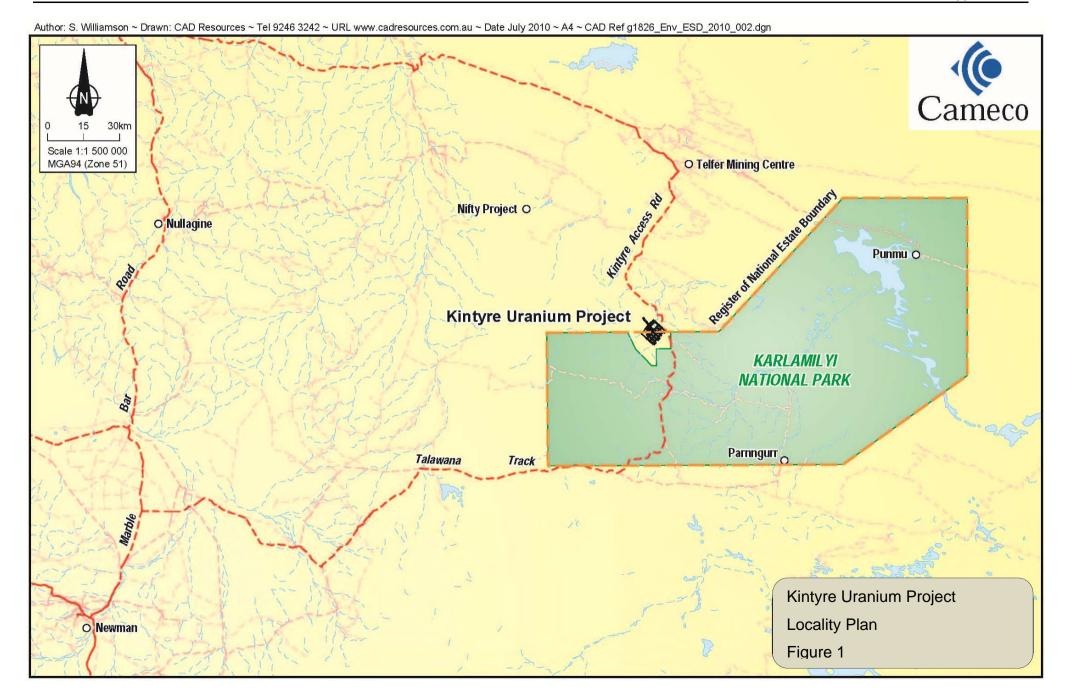
Table 8 - Assessment of Noise Level Emissions

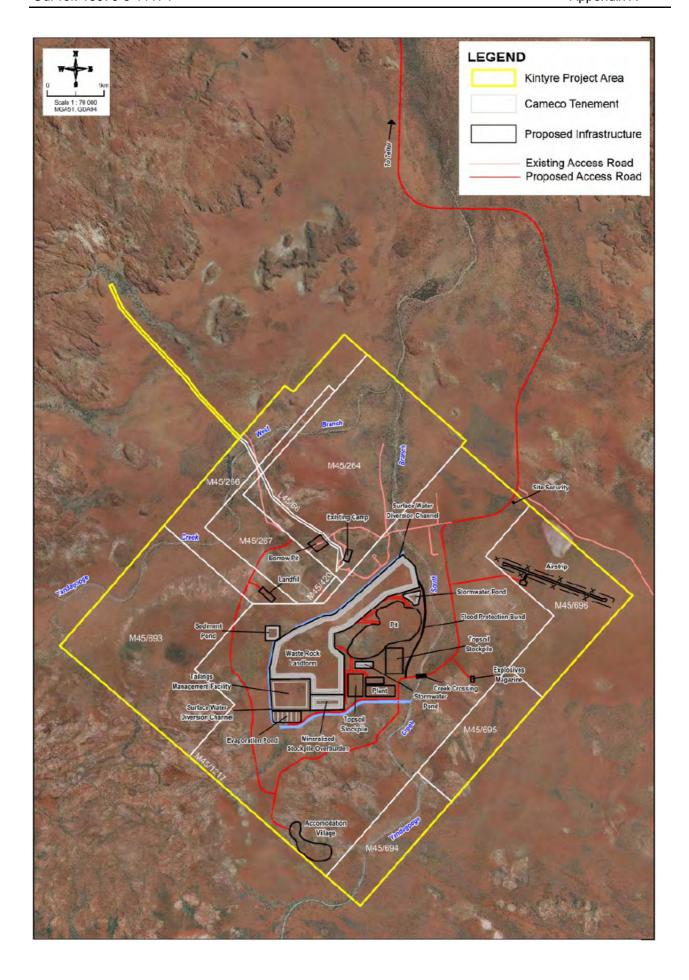
Scenario	Assessable Noise Level, dB(A)	Applicable Times of Day	Applicable L <sub>A10</sub> Assigned Level (dB)	Exceedance to Assigned Noise Level (dB)
Accommodation camp	35	Day	45	Complies
		Sunday / Public Holiday Day Period	40	Complies
		Evening	40	Complies
		Night	35	Complies

Noise levels emissions at the proposed accommodation camp have been calculated to comply with the *Environmental Protection (Noise) Regulations 1997*. It is noted that compliance with the Regulations at this location may not be required, however, does provide a guide to ensure the amenity of personnel at the camp is sufficient.

# **APPENDIX A**

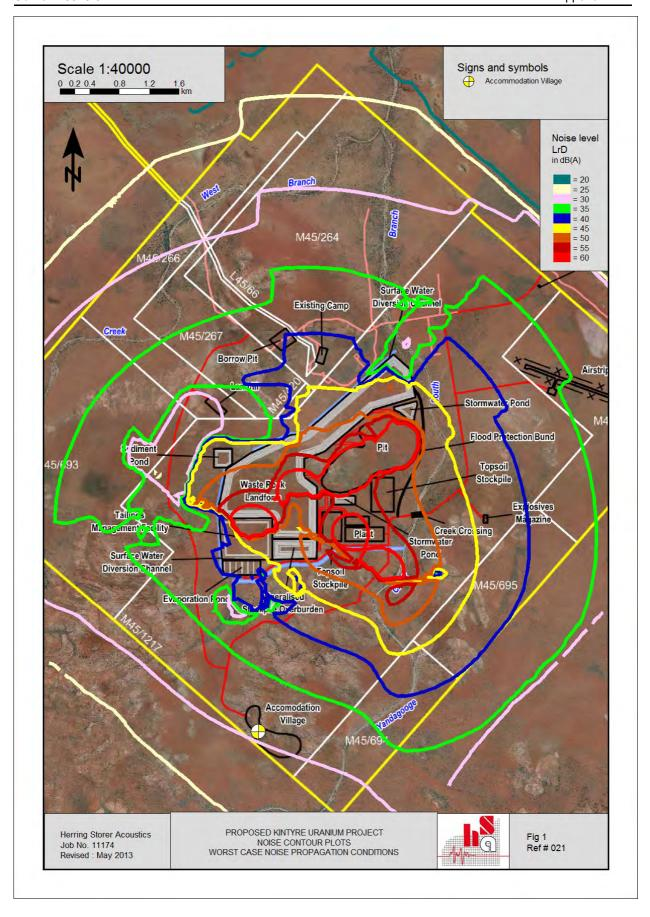
LOCALITY PLAN





# **APPENDIX B**

NOISE CONTOUR PLOT



## **APPENDIX C**

**REFERENCES** 

Herring Storer Acoustics Page 1 of 1
Our ref: 13970-3-11174 Appendix C

### References

- 1. Environmental Protection (Noise) Regulations 1997, as ammended in 2000.
- 2. Draft Guidance for Noise Assessment of Environmental Factors No. 8 Environmental Noise. Environmental Protection Authority May 2007.